## UNITED STATES SECURITIES AND EXCHANGE COMMISSION

Washington, DC 20549

		FORM 8-K			
		Current Report Pursua to Section 13 or 15(d) of Securities Exchange Act of	the		
	Date of I	Report (Date of earliest event Report	ed): September 9, 2019		
		RAVANCE BIOPH. Exact Name of Registrant as Specifie			
	Cayman Islands (State or Other Jurisdiction of Incorporation)	<b>001-36033</b> (Commission File Num	98-1226628 (I.R.S. Employer Identification Number)		
	Geor	PO Box 309 Ugland House, South Churc ge Town, Grand Cayman, Cayman (650) 808-6000			
	(Addresses, including zip co	` ,	g area code, of principal executive offices)		
	eck the appropriate box below if the Form 8-K filin visions (see General Instruction A.2. below):	ng is intended to simultaneously satis	fy the filing obligation of the registrant under any of the following		
	Written communications pursuant to Rule 425 ur	der the Securities Act (17 CFR 230.	425)		
	Soliciting material pursuant to Rule 14a-12 under the Exchange Act (17 CFR 240.14a-12)				
	Pre-commencement communications pursuant to	Rule 14d-2(b) under the Exchange	Act (17 CFR 240.14d-2(b))		
	Pre-commencement communications pursuant to	Rule 13e-4(c) under the Exchange A	act (17 CFR 240.13e-4(c))		
Ind or I	icate by check mark whether the registrant is an er Rule 12b-2 of the Securities Exchange Act of 1934	nerging growth company as defined (§ 240.12b-2 of this chapter).	in Rule 405 of the Securities Act of 1933 (§ 230.405 of this chapter)		
			Emerging growth company $\Box$		
	n emerging growth company, indicate by check maised financial accounting standards provided pursu		use the extended transition period for complying with any new or Act. $\Box$		
Sec	curities registered pursuant to Section 12(b) of the	Act:			
	Title of each class:	Trading Symbol(s)	Name of each exchange on which registered:		
	Ordinary Share \$0.00001 Par Value	ТВРН	NASDAQ Global Market		
_					

### Item 7.01. Regulation FD Disclosure.

The information in this Current Report (including Exhibit 99.1) is being furnished and shall not be deemed "filed" for the purposes of Section 18 of the Securities Exchange Act of 1934, as amended, or otherwise subject to the liabilities of that Section. The information in this Current Report (including Exhibit 99.1) shall not be incorporated by reference into any registration statement or other document pursuant to the Securities Act of 1933, as amended, except as shall be expressly set forth by specific reference in such filing.

On September 9, 2019, members of the Theravance Biopharma, Inc. management team will be participating in a fireside chat and one-on-one meetings with analysts and investors hosted by Morgan Stanley in New York. A copy of the slide presentation is being furnished pursuant to Regulation FD as Exhibit 99.1 to this Current Report on Form 8-K and is incorporated herein by reference.

#### Item 9.01. Financial Statements and Exhibits.

(d) Exhibits.

- 99.1 Theravance Biopharma Investor Presentation dated September 9, 2019
- 104 Cover Page Interactive Data File (cover page XBRL tags embedded within the Inline XBRL document)

### **SIGNATURE**

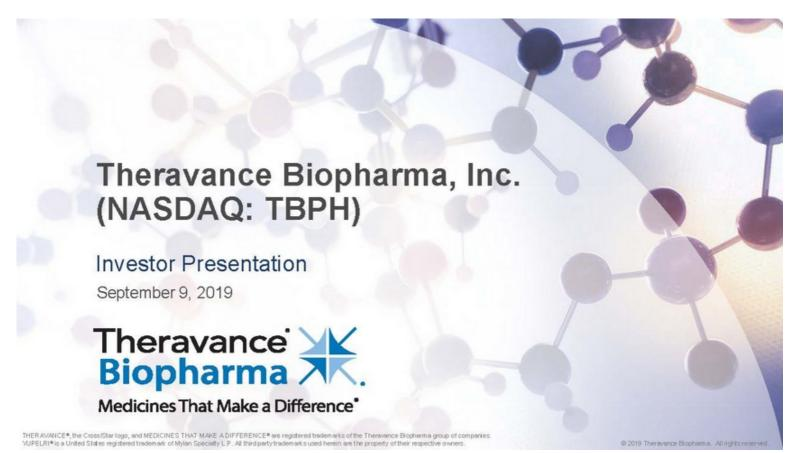
Pursuant to the requirements of the Securities Exchange Act of 1934, the registrant has duly caused this report to be signed on its behalf by the undersigned hereunto duly authorized.

### THERAVANCE BIOPHARMA, INC.

Date: September 9, 2019 By: /s/ Andrew Hindman

Andrew Hindman

Senior Vice President and Chief Financial Officer



## **Forward Looking Statements**

Under the safe harbor provisions of the U.S. Private Securities Litigation Reform Act of 1995, the company cautions investors that any forward-looking statements or projections made by the company are subject to risks and uncertainties that may cause actual results to differ materially from the forward-looking statements or projections.

Examples of forward-looking statements in this presentation may include the current dispute with Innoviva, Inc. and TRC LLC, statements relating to the company's strategies, plans and objectives, the company's regulatory strategies and timing of clinical studies (including the data therefrom), the potential characteristics, benefits and mechanisms of action of the company's product and product candidates, the potential that the company's research programs will progress product candidates into the clinic, the company's expectations for product candidates through development, potential regulatory approval and commercialization (including their differentiation from other products or potential products), product sales or profit share revenue and the company's expectations for its 2019 operating loss, excluding share-based compensation.

The company's forward-looking statements are based on the estimates and assumptions of management as of the date of this presentation and are subject to risks and uncertainties that may cause the actual results to be materially different than those projected, such as risks related to the nature of the current dispute with Innoviva and TRC LLC, the uncertainty of arbitration and litigation and the possibility that an arbitration award or litigation result involving the current dispute could be adverse to the company, delays or difficulties in commencing or completing clinical studies, the potential that results from clinical or non-clinical studies indicate product candidates are unsafe or ineffective (including when our product candidates are studied in combination with other compounds), delays or failure to achieve and maintain regulatory approvals for product candidates, risks of collaborating with third parties to discover, develop and commercialize products, risks associated with establishing and maintaining sales, marketing and distribution capabilities.

Other risks affecting the company are described under the heading "Risk Factors" and elsewhere in the company's Form 10-Q filed with the Securities and Exchange Commission (SEC) on August 5, 2019, and other periodic reports filed with the SEC.



## Insight and Innovation in Novel Organ-selective Medicine TRANSFORMING TREATMENT OF SINGLE ORGAN DISEASES

## Application of organ-selective expertise to biologically compelling targets

- Medicines designed to act locally at site of disease, with minimal systemic exposure, to expand therapeutic index
  - Improved efficacy and safety to offer transformational value to payers, patients and HCP's
  - Difficult-to-replicate design characteristics to provide sustainable competitive advantage

### Proven development expertise to deliver innovation

- Integrated R&D approach accelerates time to pivotal studies (TD-1473, ampreloxetine)
- Partnerships to complement and expand existing expertise (TD-1473, YUPELRI®)
- Established commercial infrastructure surrounds value proposition (YUPELRI®)

### Strong capital position

- Cash of \$396M as of June 30, 2019<sup>1</sup>
- Royalties for GSK's TRELEGY ELLIPTA, the first and only once-daily single inhaler triple therapy<sup>2</sup>
- ► Commercial launch of YUPELRI®, the first and only once-daily nebulized LAMA for treatment of COPD

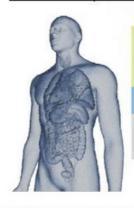


\*\*Cash, cash equisions, and marketable securities
\*\*TRP Hisblist of St economic interest in operated engineering regular stream of 6.5% — 10% payable by 0.5 K(net of TRC LLC expenses paid and the amount of cash, if any, expected to be used by TRC pursuant to the TRC LLC Agreement over the next for focal quarters).
\*\*TRP ELRF (reversionable) inhalation solution. Approved for the maintenance treatment of patients with COPD. LPMA long-acting muscarinic antagonist. COPD: chronic obstructive pulmonary disease

## Organ-selective Approach COMPOUNDS DESIGNED TO FULLY HARNESS INTENDED BIOLOGY

## Conventional Systemic Compound

- Often unable to achieve maximal efficacy due to dose limiting safety
- Narrow therapeutic index



DOSE-LIMITING SAFETY

**EFFECTIVE** 

NON-EFFECTIVE

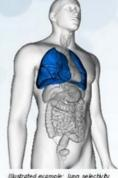
## Theravance Biopharma Organ-selective Compound

- Opportunity to increase dose for improved efficacy, without cost of systemic safety risk
- Expanded therapeutic index

DOSE-LIMITING SAFETY

**EFFECTIVE** 

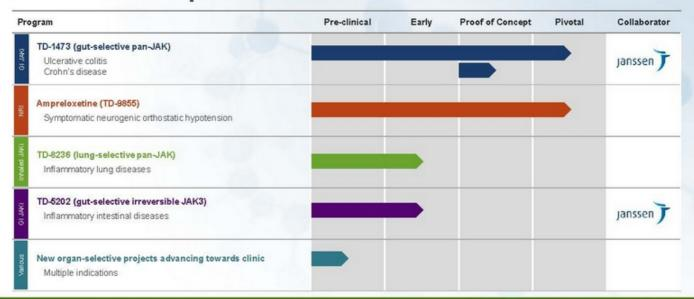
NON-EFFECTIVE







## **Differentiated Pipeline to Drive Future Growth**



Clinical opportunities underpinned by economic interest in TRELEGY ELLIPTA, potential Janssen milestones and YUPELRI® launch



upmand-fiering royalty stream of 6.5% – 10% payable by GSK (not of TRC LLC expenses paid and the amount of cash, if any, expected to be used by TRC pursuant to the TRC LLC Agreement over the next four



## **GSK's TRELEGY ELLIPTA**

## FIRST AND ONLY ONCE-DAILY SINGLE INHALER TRIPLE THERAPY

### Economic interest in TRELEGY ELLIPTA

- Upward-tiering royalty of ~5.5% 8.5% of worldwide net sales1
- Passive economic interest; no product cost obligations

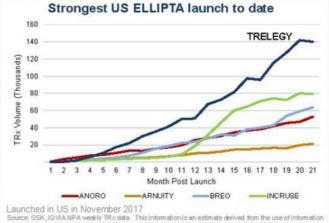
## Growth continues after first full year on market

Available in 36 countries, including Japan

Additional geographies expected 2H19; potential for China approval and launch 4Q19


sNDA submitted to FDA supporting revised labelling on reduction in risk of all-cause mortality compared with ANORO in patients with COPD

Phase 3 CAPTAIN study in asthma met primary endpoint; regulatory submissions expected 2H 2019



Launched in US in November 2017
Source: GSK, IGMA NPA weekly TRx data. This information is an estimate derived from the use of information is not the time period Sept 2013 through June 2019. IGMA expressly reserves all rights, industing rights of copyling, distribution, & reputitios





## YUPELRI®: Formal Commercial Launch Underway FDA-APPROVED FOR THE MAINTENANCE TREATMENT OF COPD

- First and only once-daily bronchodilator delivered in a nebulizer
- Higher of two doses approved: 175 mcg once daily, for use with any standard jet nebulizer

### Unmet need for nebulized LAMA therapy

- Once-daily LAMAs are first-line therapy for moderate to severe COPD 1
- No once-daily nebulized LAMAs available previously; only available in handheld devices
- Nebulized therapy associated with reduced hospital readmissions in low PIFR patients <sup>2</sup>





YUPELRI® (revetenatin) inhalation adultion. Approved for the maintenance treatment of patients with COPD. COPD = Chronic Obstructive Pulmonary Disease.

1 Global Strategy for Dispracis, Management, and Prevention of COPD. 2 Suboptimal Inspiratory FlowRates Are Associated with COPD and All Cause Readmissions. Loh et al., Annals of ATS 2017.

## Compelling Need for Once-Daily Nebulized LAMA ENDURING PATIENT NICHE AND SIGNIFICANT MARKET OPPORTUNITY

### **Enduring patient niche**

- 9% of COPD patients currently use nebulizers for ongoing maintenance therapy 1
- >100M patient treatment days in nebulized COPD segment <sup>2</sup>
- ▶ 41% of COPD patients use nebulizers at least occasionally for bronchodilator therapy 1
- Pricing in branded LA nebulized segment ~ 2x handheld Spiriva 2

### Significant market opportunity

- YUPELRI® may be complementary to existing nebulized LABA treatments
- Mylan partnership brings commercial strength in nebulized segment



\*TBPH market research (N = 160 physicians); Refers to US COPD patients. \*IMS Health information service: NSP for period MAT May, 2015. Excludes nebulized SABAs. IMS expressly reserves all rights, including rights of consider a fidelity files and real fillington.

# Partnership with Mylan Brings Commercial Strength in Nebulized Opportunity

Combined sales infrastructures cover Hospital, Hospital Discharge and Home Health settings



## Targeting HCPs at key intersections in the patient's disease management process

- Hospital is an important site of care for patients with worsening of COPD symptoms
- Theravance Biopharma's established hospital-focused sales force is targeting the inpatient setting
- Theravance Biopharma partners with institutions to transition appropriate patients from hospital to home on YUPELRI®
- Mylan's role is to ensure patients remain on YUPELRI® for maintenance therapy in the outpatient setting



HD = hospital discharge HCPs = health care provider

## YUPELRI® Launch Update ENCOURAGING INITIAL MARKET RESPONSE

### **FORMULARY**

42 Wins (equates to 136 accounts)

~93 Reviews Scheduled (~405 potential accounts)

100% medical support requests fulfilled <30 days

### PATIENT

Field force productivity goals exceeded

~7,000 patients prescribed (thru 2Q19)

### **ACCESS**

100% Medicare Part B 1

~46% Commercial

Permanent J-CODE issued (effective July 1, 2019)

- Majority of YUPELRI® volume flows through durable medical equipment (DME) channel 2; remaining volume flows through hospitals, retail and long-term care pharmacies
- WAC: \$1,030 per month (or ~\$34 per day)



<sup>2</sup>Approximately 3 month leg in data captu

## Opportunity for YUPELRI® (revefenacin) in China POTENTIAL TO ADDRESS LARGE AND UNDERSERVED COPD PATIENT POPULATION

#### Expansion of development and commercialization agreement

- Mylan granted exclusive development and commercialization rights to nebulized revefenacin in China and adjacent territories
- Theravance Biopharma eligible to receive:
  - \$18.5 million upfront payment
  - Up to \$54 million in additional potential development and sales milestones
  - Tiered royalties on net sales, if approved
- Mylan responsible for all aspects of development and commercialization in partnered regions

### Significant market opportunity

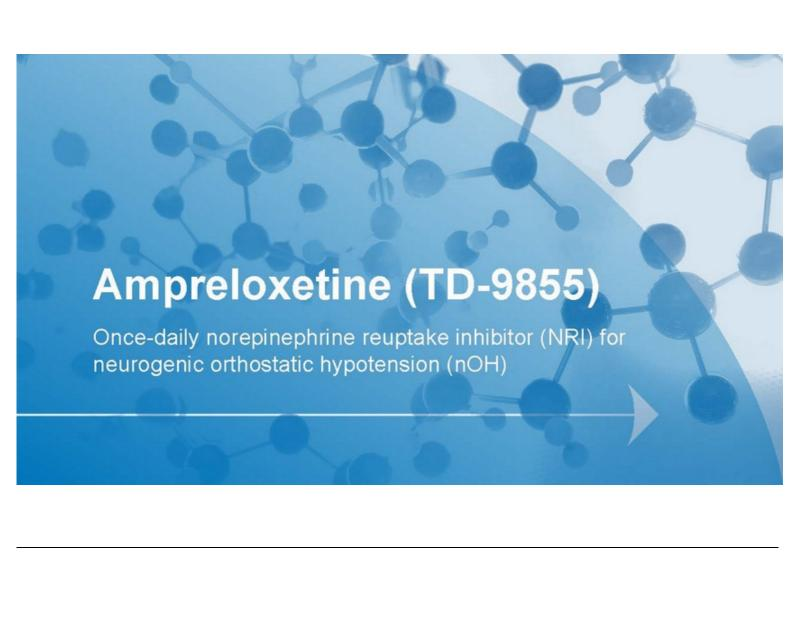
- COPD affects ~100 million individuals in China¹
- ~43% of COPD patients suffer from moderate to very severe forms of disease2
- COPD is one of the top three causes of death in China<sup>3</sup> and presents significant financial burden to healthcare system<sup>2</sup>

#### Theravance Biopharma and Mylan strategic collaboration

- In 2015, the companies established a strategic collaboration to develop and commercialize nebulized revefenacin products for COPD and other respiratory diseases
  - Theravance Biopharma eligible to receive up to \$259 million in potential development and sales milestone payments, as well as profit-sharing arrangement with Mylan on US sales and tiered royalties on ex-US sales
  - Theravance Biopharma retains worldwide rights delivered through other dosage forms, including metered dose inhaler and dry powder inhaler (MDI/PDI)



\*C. Wang, J. Xu, L. Yang et al., "Prevalence and risk factors of chronic obstructive pulmonary disease in China (the China Pulmonary Health [CPH] study): a national cross-sectional study," The Lancet, vol. 391, no. 10131, pp. 1706–1717, 2018; \*Engl. L. Gao P., Bao H, et al., "Chronic obstructive pulmonary disease in China: a nationwide prevalence study," Lancet Respir Med 2018; 6: 421-430. 3 Yin P, Wang H, Vos T, et al., "A subhasional expensions of more produced on the produced prevalence study," Lancet Respir Med 2018; 6: 421-430. 3 Yin P, Wang H, Vos T, et al., "A subhasional expensions of more produced p



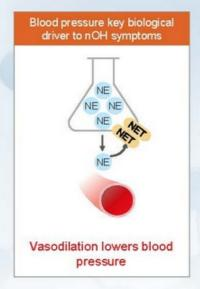
## Symptomatic nOH Represents a Significant Unmet Need

nOH characterized by a sustained drop in blood pressure upon standing, due to body producing insufficient levels of norepinephrine (NE)

- Associated with several autonomic disorders: MSA, PD, PAF
- Symptoms include dizziness, fainting, blurred vision and weakness
- Orphan indication with < 200k patients in US</li>

### Opportunity exists for safe and effective treatment

- Only droxidopa (Northera) and midodrine FDA-approved for nOH
- Synthetic exogenous NE analogues impact disease by increasing vascular tone
- Limitations of current therapy: Supine hypertension, TID dosing, patients refractory or discontinue, lack of durability<sup>1</sup>
- Ideal therapy would target durable improvement in symptoms and daily function





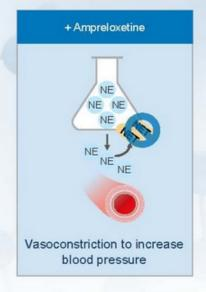
\* Existing options associated with one or both therapies noted above; Northera prescribing information.

MSA: multiple system atrophy. PD: Parkinson's disease. PAF; pure autonomic talure. TID: three times per day.

# NET Inhibition with Ampreloxetine Offers Potential to Restore Vascular Sympathetic Tone

## A path to treating symptomatic nOH without introducing exogenous NE

- Blockade of NET in nOH patients inhibits endogenous neuronal NE uptake
- Increased levels of NE in the synapse cause vasoconstriction and a corresponding increase in blood pressure
- Increase in blood pressure improves symptoms
- Rationale for ampreloxetine in nOH
  - NRI with NE dominance confirmed in humans
  - QD dosing, long half-life, and metabolic profile for potential improved patient outcomes
  - Favorable safety and tolerability profile established in > 500 subjects<sup>1</sup>





\* Includes Phase 1 SADMAD, elderly, and PET studies in healthy subjects and Phase 2a studies in stromysigia and ADHD patient NET incremineshine transporter. OD: once daily:

## Ampreloxetine: Phase 2 Study in nOH DESIGNED TO EVALUATE INITIAL AND DURABLE RESPONSE TO THERAPY

### Three-part design in patients with nOH:



- Single ascending dose portion of ampreloxetine (up to 20 mg)
- Testing blood pressure response to ampreloxetine



- · Double-blind
- · Placebo-controlled
- Single dose (Part A response dose) or placebo



- Extension phase
- · Open label design
- Up to 24 weeks (20 weeks dosing, 4 week wash out)
- Primary endpoint at 4 weeks

Patients started on Part A, and responders moved to Part B and/or Part C (extension phase)

Purpose: To evaluate the effect of ampreloxetine in improving blood pressure and key nOH symptoms

Part C: Responders in Part A eligible for open-label treatment for up to 5 months

- Designed to assess durability of effect
- Primary assessment at four weeks (Day 29)
- Efficacy evaluations: OHSA<sup>1</sup> #1, standing time duration, standing systolic blood pressure
- Also assessed safety and pharmacokinetics of ampreloxetine



\* OHS A: Othostatic Hypotension Symptom Assessment, OHSA#1 measures disciness (cardinal symptom of nOH), lightheadedness, feeling faint, or feeling of impending black o

## Top-line Phase 2 Results in nOH

## PARTS A and B: SINGLE ASCENDING DOSE, AMPRELOXETINE OR PLACEBO

## A Initial responses observed

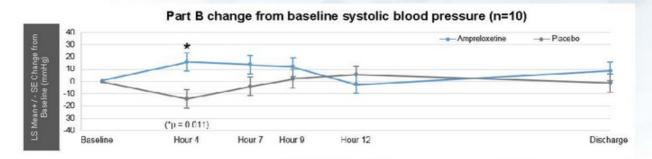
### Responses reported in majority of patients treated

- 27 of 34 patients enrolled in Part A showed improvements in SBP and/or standing time
- Responses observed above 5 mg

## Confirmation vs. placebo

## Statistically significant difference of 30 mmHg at 4 hours post-dose (p = 0.011)

- Ampreloxetine increased SBP from a low baseline
- SBP dropped on placebo during day as expected, due to postural changes and eating
- No evidence of supine hypertension with ampreloxetine overnight

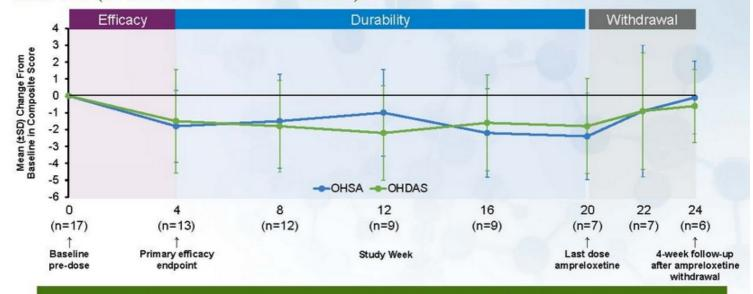




SBP: systolic blood pressure

## Ampreloxetine: Phase 2 Results in nOH

PART C: MEAN CHANGE FROM BASELINE IN OHSA AND OHDAS COMPOSITE SCORES (SYMPTOMATIC SUBJECTS<sup>1</sup>)

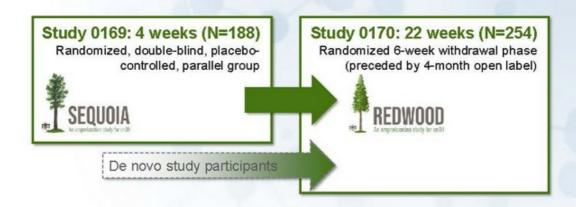


Durable improvements in symptom severity and daily activity sustained out to 20 weeks



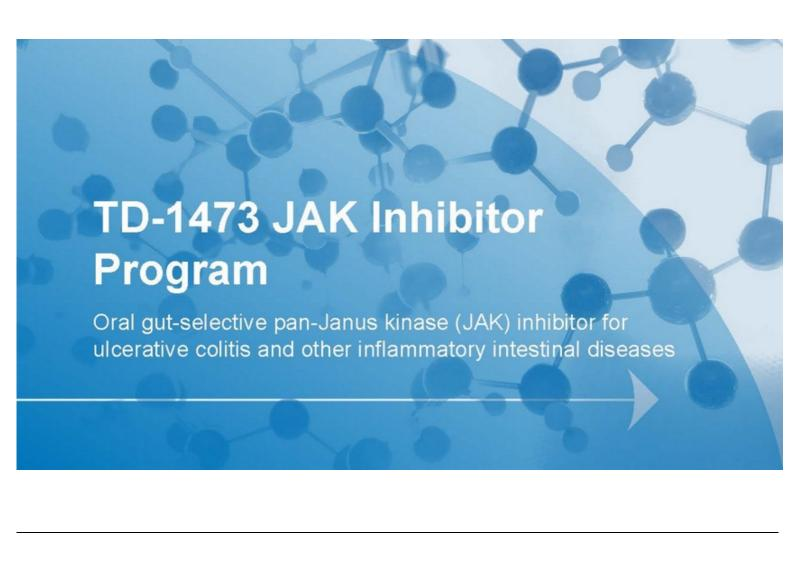
Massime O HSA#1 - 4 points. Kaufman, et. al. ENC. 2019 . Negative change indicates improvement. OHDAS, Orthostatic Hipotension Daily Activity Scale: OHSA, Orthostatic Hipotension Symptom Assessme

Ampreloxetine Clinical Program
PHASE 3 REGISTRATIONAL PROGRAM IN SYMPTOMATIC NOH



Phase 2 data supportive of ongoing Phase 3 program; Phase 3 4-week efficacy data expected 2H 2020





## Differentiated and Potential Breakthrough Approach ADVANCING IN COLLABORATION WITH JANSSEN IN UC AND CROHN'S

TD-1473 program objectives: Oral pan-JAK inhibitor that distributes selectively throughout the intestines to treat inflammatory intestinal disease locally, with minimal systemic exposure or corresponding immunosuppressive effects, to enhance safety and efficacy



### Encouraging Phase 1b study in UC patients

- Data demonstrated localized biological target engagement with minimal systemic exposure
- Clinical responses after only 4 weeks of therapy

### Preclinical models of UC confirmed

Improvements in diseases scores, local absorption and penetration of TD-1473 throughout intestinal tract

## Phase 2 in Crohn's progressing and Phase 2b/3 study in UC underway

FDA and EMA concur on Phase 2b/3 study design in ulcerative colitis



UC: ulcerative coli

## Encouraging Findings in Phase 1b Study 4-WEEK TREATMENT IN 40 PATIENTS WITH ULCERATIVE COLITIS

Favorable overall safety and	No systemic or opportunistic infections (including herpes zoster)
tolerability	No evidence of reduce white cell counts
Minimal austania ausanus	Plasma levels of TD-1473 very low
Minimal systemic exposure	Consistent in all cohorts with levels observed in healthy volunteers
	Endoscopic improvements and mucosal healing reported in all active arms; none reported in placebo arm
Biologic activity in GI tract	Endoscopic improvements and mucosal healing reported in all active arms; none reported in placebo arm
Biologic activity in GI tract	Endoscopic improvements and mucosal healing reported in all active arms; none reported in placebo arm  Rectal bleeding scores improved above placebo at highest two doses

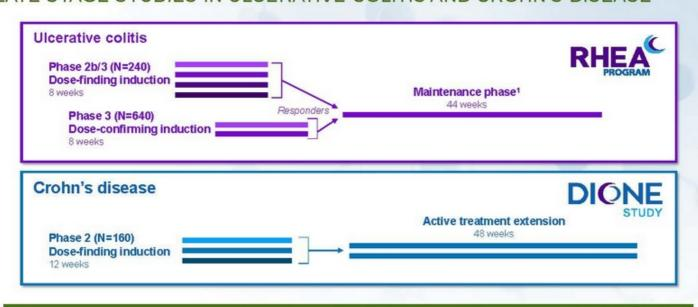
Encouraging Phase 1b data and preclinical package including daily dose administration for 6 & 9 months



Clinical response as measured by both partial and full Mayo.
 Surrogate biomarkers include C-reactive protein (CRP) and fecal calprotectin

## TD-1473: Gut-selective oral JAK inhibitor

LATE STAGE STUDIES IN ULCERATIVE COLITIS AND CROHN'S DISEASE



Phase 2b/3 study in UC and Phase 2 study in CD progressing; data planned late-2020



Maintenance phase of the study will have induction responder subjects re-randomized to active doses compared to placebo at 44 weeks

## Global Collaboration Agreement for TD-1473

PURPOSED TO MAXIMIZE VALUE OF PROGRAM

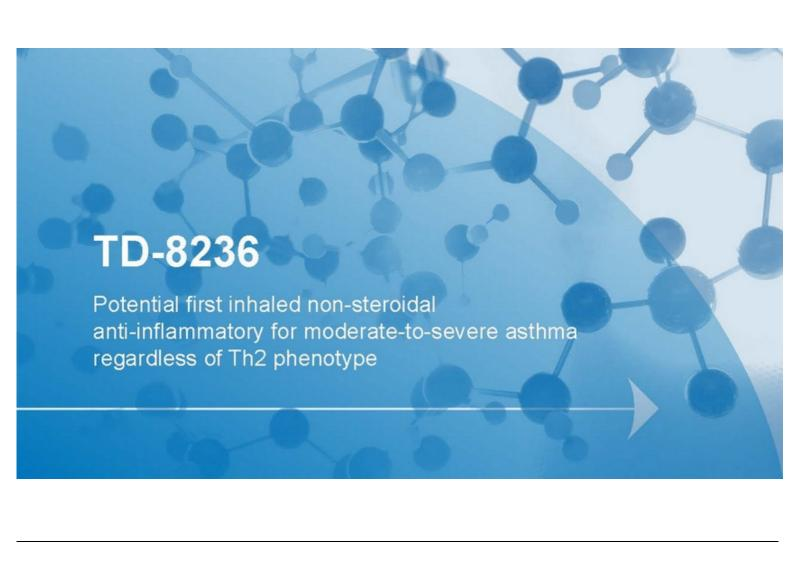


- Shared belief in TD-1473 as gut-selective with potential to transform the treatment landscape in inflammatory intestinal disease
- Meaningful program enhancements
  - Accelerate clinical development and advance UC and Crohn's in parallel
  - Apply Janssen expertise in IBD to optimize clinical strategy and execution
  - Maximize worldwide commercial opportunity
- Attractive deal economics reducing overall financial risk
  - Deal value up to \$1B milestones, including \$100M upfront; additional profit-share in US

Collaboration with global leader in immunology represents milestone for TD-1473, our internally discovered pipeline and strategy to design organ-selective medicines



0.0



## High Medical and Economic Burden in Uncontrolled Asthma

### Patient population

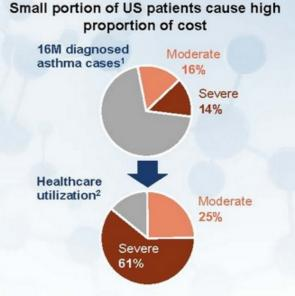
4.9M moderate-to-severe diagnosed patients in US<sup>1</sup>

#### **Current treatments**

- Inhaled steroids, which often fail to control disease
- Approved biologics affect subsets of patients

#### Burden of disease

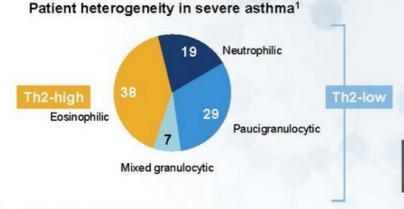
- Acute exacerbations lead to ER visits
- Uncontrolled symptoms interfere with ability to sleep, work and QOL
- US medical costs estimated to be \$58B<sup>3</sup>
- Disproportionate healthcare utilization by severe and uncontrolled asthmatics
  - High frequency of hospitalizations and increased use of systemic medications





\*0.2018 DR/Decision Resources, LLC. /# rights reserved. Reproduction, distribution, transmission or publication is prohibited. Reprinted with permission 8 Sadatsratard, M., et al. Can Respir J, 2010 17(2): 74-10.

## TD-8236: Lung-selective Inhaled pan-JAK Inhibitor POTENTIAL TO ADDRESS PATIENTS NEEDS REGARDLESS OF TH2 PHENOTYPE



## JAK/STAT cytokines implicated in severe asthma

Th2-high	Th2-low
IL-4	IL-23/IL-12
IL-13	IL-6
IL-5	IL-27
TSLP	IFN-γ

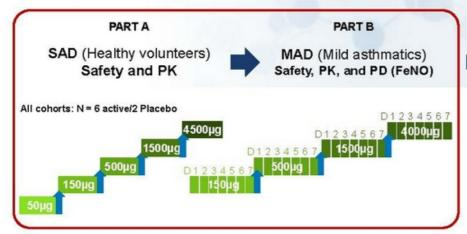
Bold denotes biologics in development or approved

TD-8236 shown to potently inhibit targeted mediators of Th2-high and Th2-low asthma in human cells in preclinical studies

- Novel approved biologics address only Th2-high asthma
- Key treatment needs: Prevention of exacerbations and symptom control for patients regardless of Th2 phenotype

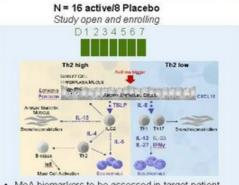
Theravance MK Biopharma M. Simpson JL, et al. Resp 2006;11:54-61

## TD-8236: Phase 1 Clinical Trial Design PARTS A & B COMPLETED; PART C ONGOING



## MoA Biomarkers (Moderate-to-severe asthmatics)

PART C



- MoA biomarkers to be assessed in target patient population
- Goal: build confidence in compound, MoA and dose in early-development



FeNO, fractional exhaled nitrous oxide

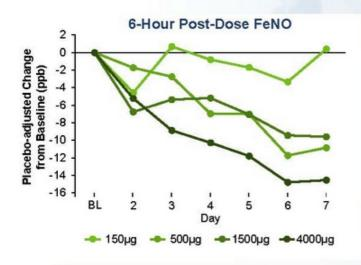
# TD-8236: Positive Phase 1 Clinical Trial in Healthy Subjects and Mild Asthmatics

Favorable overall safety and colerability	No evidence of local irritation or bronchoconstriction
	No severe or serious adverse events reported
	No clinically relevant changes in any safety laboratory measures
Minimal quetamia aum agura	Low plasma levels after single and 7-consecutive day doses
inimal systemic exposure	Consistent with preclinical data and organ-selective design of compound
Biologic activity in lungs of	Pre- and 6-hour post-dose FeNO reductions at all doses >150 μg vs placebo
patients with mild asthma after 7-day treatment	>10 pbb reduction in pre-dose FeNO on Day 7 for all doses >150 µg
	Data suggest TD-8236 has 24-hour biological activity

Data demonstrated evidence of biological activity in the lung with minimal systemic exposure



## Preliminary Positive FeNO Data in Patients with Mild Asthma & Elevated FeNO Levels at Baseline

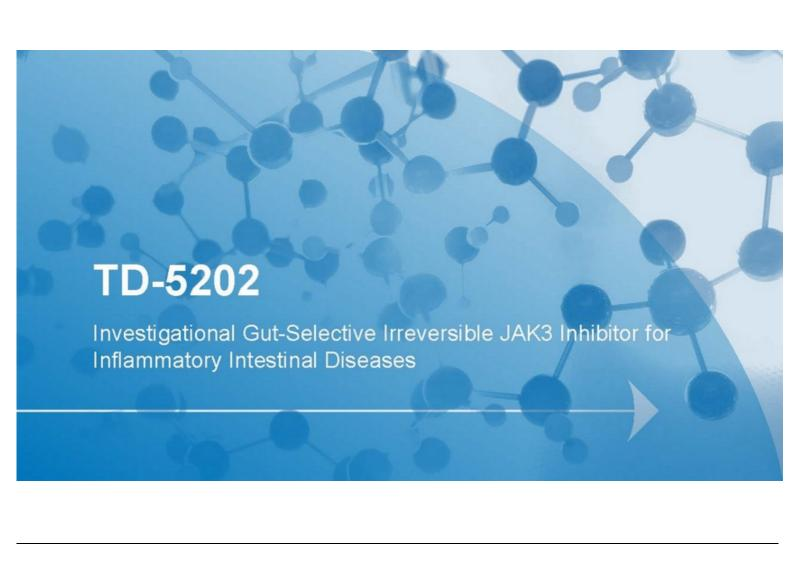


- FeNO is an established disease activity biomarker in asthma
- Reduction in FeNO associated with a decrease in airway inflammation
- Evidence of biological activity at 500 μg, 1500 μg, and 4000 μg, distinct from placebo and 150 μg dose groups
- FeNO data indicate dose response

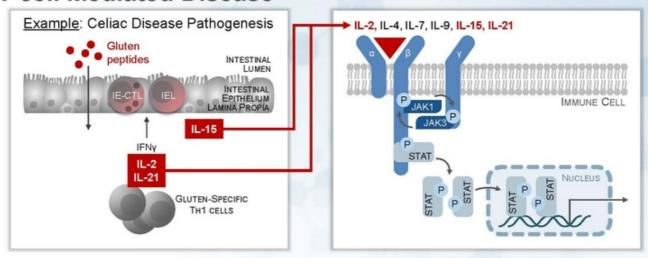
Plan to initiate lung allergen challenge study 4Q19



FeNO fractional exhaled nitric oxi



## JAK3-Dependent Cytokines Play Central Role in Pathogenesis of T-cell Mediated Disease



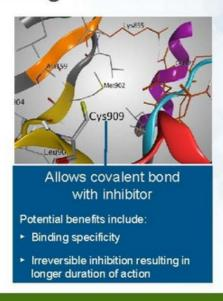
- Proof-of-relevance from positive Phase 2 data with systemic JAK3 inhibitor in alopecia areata, a T-cell mediated disease<sup>1</sup>
- Localized JAK3 inhibition important to avoid systemic immunosuppression (genetic JAK3 deficiency leads to severe immunodeficiency)



Figure adapted from Jabri B and Solid L. J Immunol 2017;198:3005-14. 

1 Phase 2a study of PF-08651600, Pfizer.

# Unique among JAK family, JAK3 has cysteine residue allowing for JAK3-selective irreversible inhibitor



## **JAK3 Selectivity**

	PBMC IC <sub>50</sub> (nM)	
	IL-2 pSTAT5	IL-10 pSTAT3
JAK Pairing	JAK1/3	JAK1/TYK2
Tofacitinib	25	56
TD-5202	100	>10000

Phase 1 study of TD-5202 in healthy volunteers underway





## Focus on Strategic Priorities COMMITMENT TO CREATING TRANSFORMATIONAL MEDICINES

	YUPELRI®	Nebulized LAMA in COPD  • U.S. commercial launch underway
	TD-1473	Gut-selective oral JAK inhibitor for inflammatory intestinal diseases  Phase 2b/3 RHEA study in ulcerative colitis ongoing, Phase 2b data planned late-2020  Phase 2 DIONE study in Crohn's disease ongoing, data planned late-2020
Opportunities to Create Transformational	Ampreloxetine	NRI in symptomatic neurogenic orthostatic hypotension (nOH)  Registrational Phase 3 program progressing; 4-week efficacy data expected 2H 2020
Medicines	TD-8236	Lung-selective inhaled pan-JAK inhibitor for inflammatory lung diseases Plan to initiate lung allergen challenge 4Q19
	TD-5202	Gut-selective oral irreversible JAK3 inhibitor for inflammatory intestinal diseases  Phase 1 study in healthy subjects underway
	Research	Organ-selective research platform designed to expand therapeutic index compared to conventional systemic therapies
Economic Interest  TRELEGY ELLIPTA¹  Single inhaler triple therapy in COPD  • Product launched in 36 countries, including Japan, China approval expected 4Q19  • sNDA submitted to FDA supporting revised labelling on reduction in risk of all-cause morts with ANORO ELLIPTA in patients with COPD  • Potential sNDA for asthma indication in 2H 2019		Product launched in 36 countries, including Japan, China approval expected 4Q19     sNDA submitted to FDA supporting revised labelling on reduction in risk of all-cause mortality compared with ANORO ELLIPTA in patients with COPD

Key programs drive near- and long-term value-creating events



## About YUPELRI® (revefenacin) inhalation solution

YUPELRI® (revefenacin) inhalation solution is a novel once-daily nebulized LAMA approved for the maintenance treatment of COPD in the US.

Market research by Theravance Biopharma indicates approximately 9% of the treated COPD patients in the US use nebulizers for ongoing maintenance therapy.¹ LAMAs are a cornerstone of maintenance therapy for COPD and YUPELRI is positioned as the first once-daily single-agent bronchodilator product for COPD patients who require, or prefer, nebulized therapy. YUPELRI's stability in both metered dose inhaler and dry powder device formulations suggest that this LAMA could also serve as a foundation for novel handheld combination products.

1 TBPH market research (N = 160 physicians); refers to US COPD patients



## YUPELRI® (revefenacin) inhalation solution

## Important Safety Information (US)

YUPELRI is contraindicated in patients with hypersensitivity to revefenacin or any component of this product.

YUPELRI should not be initiated in patients during acutely deteriorating or potentially life-threatening episodes of COPD, or for the relief of acute symptoms, i.e., as rescue therapy for the treatment of acute episodes of bronchospasm. Acute symptoms should be treated with an inhaled short-acting beta2-agonist.

As with other inhaled medicines, YUPELRI can produce paradoxical bronchospasm that may be life-threatening. If paradoxical bronchospasm occurs following dosing with YUPELRI, it should be treated immediately with an inhaled, short-acting bronchodilator. YUPELRI should be discontinued immediately and alternative therapy should be instituted.

YUPELRI should be used with caution in patients with narrow-angle glaucoma. Patients should be instructed to immediately consult their healthcare provider if they develop any signs and symptoms of acute narrow-angle glaucoma, including eye pain or discomfort, blurred vision, visual halos or colored images in association with red eyes from conjunctival congestion and corneal edema.

Worsening of urinary retention may occur. Use with caution in patients with prostatic hyperplasia or bladder-neck obstruction and instruct patients to contact a healthcare provider immediately if symptoms occur.

Immediate hypersensitivity reactions may occur after administration of YUPELRI. If a reaction occurs, YUPELRI should be stopped at once and alternative treatments considered.

The most common adverse reactions occurring in clinical trials at an incidence greater than or equal to 2% in the YUPELRI group, and higher than placebo, included cough, nasopharyngitis, upper respiratory infection, headache and back pain.

Coadministration of anticholinergic medicines or OATP1B1 and OATP1B3 inhibitors with YUPELRI is not recommended.

YUPELRI is not recommended in patients with any degree of hepatic impairment.

